

Haldane Central School District

Grades 6-12 Spring 2022 School Climate Surveys





Summary

	cription

School Climate

Perceptions of the overall social and learning climate of the school.

School Engagement

How attentive and invested students are in school.

School Safety

Perceptions of student physical and psychological safety at school.

School Teacher-Student Relationships

How strong the social connection is between teachers and students within and beyond the school.

Valuing of School

How much students feel that school is interesting, important, and useful.

378 responses





School Climate

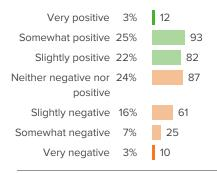
Your average

47% favorable

378 responses

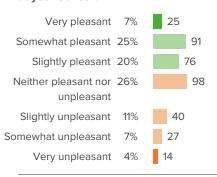
How did people respond?

Q.1: How positive or negative is the energy of the school?



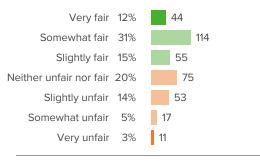
Favorable: 51%

Q.2: How pleasant or unpleasant is the physical space at your school?



Favorable: 52%

Q.3: How fair or unfair are the rules for the students at this school?



Favorable: 58%

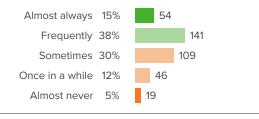
Q.4: At your school, how much does the behavior of other students hurt or help your learning?



Favorable: 22%



Q.5: How often do your teachers seem excited to be teaching your classes?



Favorable: 53%





School Engagement

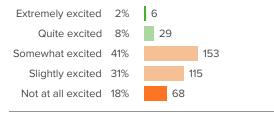
Your average

23% favorable

378 responses

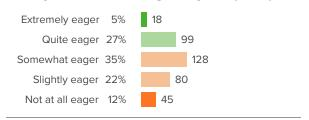
How did people respond?

Q.1: How excited are you about going to your classes?



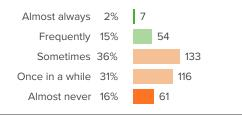
Favorable: 9%

Q.2: In your classes, how eager are you to participate?



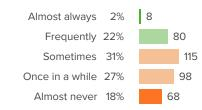
Favorable: 32%

Q.3: How often do you get so focused on activities in your classes that you lose track of time?



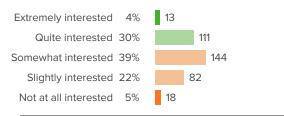
Favorable: 16%

Q.4: When you are not in school, how often do you talk about ideas from your classes?



Favorable: 24%

Q.5: Overall, how interested are you in your classes?



Favorable: 34%





School Safety

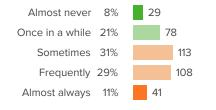
Your average

67% favorable

378 responses

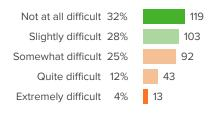
How did people respond?

Q.1: How often are people disrespectful to others at your school?



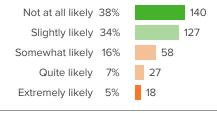
Favorable: 29%

Q.2: If a student is bullied in school, how difficult is it for him/her to get help from an adult?



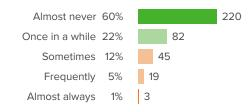
Favorable: 60%

Q.3: How likely is it that someone from your school will bully you online?



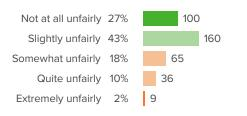
Favorable: 72%

Q.4: How often do you worry about violence at your school?



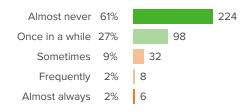
Favorable: 82%

Q.5: At your school, how unfairly do the adults treat the students?



Favorable: 70%

Q.6: How often do students get into physical fights at your school?



Favorable: 88%





School Teacher-Student Relationships

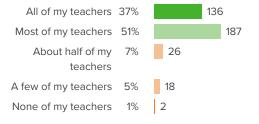
Your average

53% favorable

378 responses

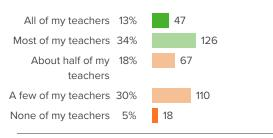
How did people respond?

Q.1: How many of your teachers are respectful towards you?



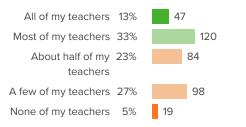
Favorable: 88%

Q.2: If you walked into class upset, how many of your teachers would be concerned?



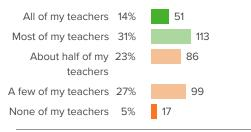
Favorable: 47%

Q.3: If you came back to visit class three years from now, how many of your teachers would be excited to see you?



Favorable: 45%

Q.4: When your teachers ask how you are doing, how many of them are really interested in your answer?



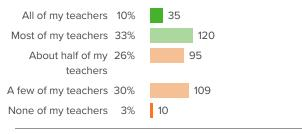
Favorable: 45%



Spring 2022 School Climate Surveys Panorama Student Survey (School-Level), Grades 6-12



Q.5: How many of your teachers would you be excited to have again in the future?



Favorable: 42%





Valuing of School

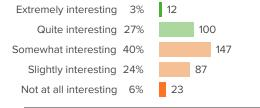
Your average

46% favorable

378 responses

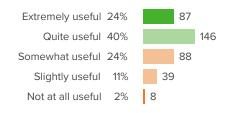
How did people respond?

Q.1: How interesting do you find the things you learn in your classes?



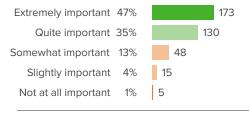
Favorable: 30%

Q.2: How useful do you think school will be to you in the future?



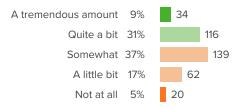
Favorable: 63%

Q.3: How important is it to you to do well in your classes?



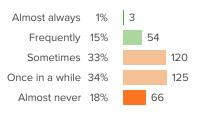
Favorable: 82%

Q.4: How much do you see yourself as someone who appreciates school?



Favorable: 40%

Q.5: How often do you use ideas from school in your daily life?



Favorable: 15%